





Attachment Description: Begin face of floorbeam 8 and underside of deck near end abutment












Attachment Description: End Abutment Joint from Left









Attachment Description: Left Sidewalk Railing from Begin Approach





End

